

COVAL

vacuum managers

CVGC

CAPTION Vacuum Grippers



ADVANCED VACUUM SOLUTIONS

www.coval.com -





General Information

With their innovative design, COVAL's **CYGC** carbon vacuum grippers correspond perfectly to the weight constraints, flexibility, and safety of collaborative robot applications.

Thanks to their innovative design, the **CVGC** series stands out for:

- A carbon structure, 2.5 times lighter than aluminum and offering mechanical strength 6 times greater.
- Soft material on the gripper edges, to protect both gripper and operator.
- A choice of gripping interfaces (suction cups or foam).
- Versions with or without an integrated vacuum generator.

All of this is integrated into a very compact and ultra-light design, easily incorporated on the robot and guaranteeing a fast setup.

Three standard sizes enable you to choose the **CYGC** best suited to your requirements and handle a variety of loads: corrugate, plastics, metal/glass plates, etc..

Advantages

- Ultra-light and compact, due to their carbon design.
- Suitable for collaborative robot applications.
- Configurable to meet all applications.
- Fully integrated, allowing for easy and fast installation.
- Compatible with the vast majority of collaborative robots on the market.

Characteristics

	Overall Dimensions L x W (mm)	Air drawn in ⁽¹⁾ (SCFM)	Air consumed (1) (SCFM)	Capacity (2) (kg)	Foam	$\frac{\Delta^{(3)}(kg)}{Suction cups}$
CVGC240X120_	254x134	19.42	9.89	38	1.3	1.3
CVGC320X160_	334x174	19.42	9.89	68	1.5	1.8
CVGC350X250_	364x264	19.42	9.89	100	1.9	2.6

(1) Characteristics for vacuum gripper with integrated vacuum generator (CVGC_M2_).

(2) Indicative capacity at 65% vacuum for a gripper with foam interface covered 100% by the load, on a rigid and airtight surface. (3) Maximum weight of each version (F2S and VSA33). Weight indicated for a vacuum gripper with vacuum generator (CVGC-M2) with A50 mounting. For a gripper with A63 mounting, add 150 g. For a gripper with A80 mounting, add 190 g. For a vacuum gripper without a vacuum generator (CVGC_G0), subtract 300 g.



Industry-specific applications















Plugins available for different robots

Applications

The **CVGC** vacuum gripper provides a unique solution for the handling of products in various industrial sectors:

- Packaging
- Plastics
- Metal
- Glass
- Composite
- Wood







General Information



Ultra-light

Carbon design guarantees strength, rigidity, and an unmatched lightness.



External or integrated vacuum generation



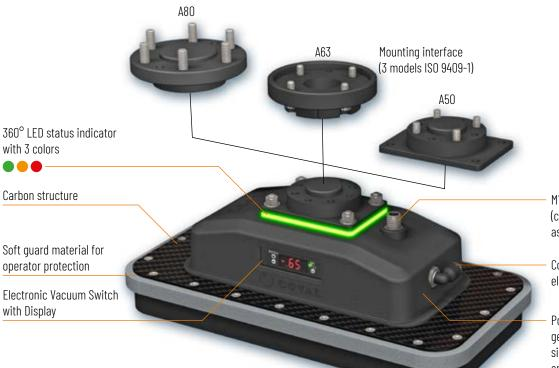
3 standard formats

240x120 mm 320x160 mm 350x250 mm



Configurable gripping interface

depending on the products to be handled



M12 connector – 5-pin (connection cables available as accessories)

Compressed air inlet 6x8 mm elbow push-to-connect

Powerful multi-stage vacuum generator integrated with silencer and 24 V DC vacuum and blow-off control solenoid valves

"Foam" Gripping Interfaces





"Suction cup" Gripping Interfaces



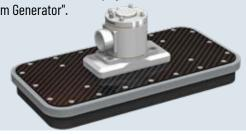


CVGC__**GO**_: vacuum gripper without integrated vacuum generator

The **CVGC** vacuum grippers may also be used with an independent vacuum generator. Depending on the application, an external generator may be necessary (a blower, an electric vacuum pump, or a multi-stage CMS HD series generator.).

The **CVGC** series vacuum grippers, **GO** version, are equipped with a **VRU** series vacuum rotary union, ensuring vacuum supply to the gripper via an external source.


For more details, refer to the page "CVGC___GO_ Version Without Vacuum Generator".



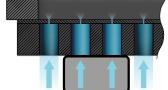




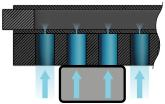
Integrated Technologies



The CVGC carbon vacuum grippers use flow control nozzles to limit the leakage rate from uncovered areas. This technology vields several advantages:



- Economic solution.
- Customizable calibration.
- Horizontal and vertical handling.



Vacuum Gripping Force

	Vacuum Level ($\%$)	Gripping Force* (lbf)			
CVGC240X120_	45	24.73			
CVGCZ4UX1ZU_	75	40.47			
CVGC320X160_	45	44.96			
CVGC3ZUXIOU_	75	74.19			
CVCCZEOVOEO	45	76.44			
CVGC350X250_	75	127.02			

^{*} Indicative force for a gripper with gripping interface covered 100% by the load, including a safety factor of 2 for horizontal handling, on a rigid and airtight surface.

Choice of Gripping Interface

The **CVGC** series offers an option between two gripping interface technologies for vacuum handling: foam or suction cups.

In order to optimize the performance of the CVGC series vacuum grippers for different applications, various spacings and diameters of the gripping points are available for each variant.

→ A wide range of options to meet your application needs.

"FOAM" Interface

- Handling of rigid products.
- Gripping textured or uneven surfaces.
- Flow control nozzles.
- 2 standard hole diameters (Ø12 mm and oblong 27x12 mm).

"SUCTION CUP" Interface

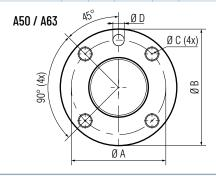
- Handling of flexible products.
- Wide range of cup options.
- Flow control nozzles in multiple diameters.
- 2 types of standard suction cups (Ø25 and Ø33 mm).

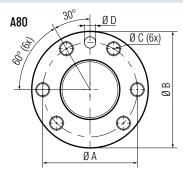




ISO 9409-1 Robot Mounting Interface

Version	Standard		Ø B (mm)	, ,	Ø D (mm)	
A50	ISO 9409-1-50-4-M6	50	63	M6 (x4)	6	UR: UR3(e), UR5(e), UR10(e), UR16(e) OMRON/TECHMAN: TM5, TM12, TM14, TM16, TM20 DOOSAN: A0509, A0509S, A0912, A0912S, M0609, M0617, M1013, M1509, H2017, H2515 FANUC: CRX-5iA, CRX-10iA, CRX-10iA/L, CRX-20iA/L, CRX-25iA YASKAWA: HC10DTP, HC20DTP, HC30PL KASSOW ROBOTS: KR0810, KR1018, KR1205, KR1410, KR1805 JAKA: Zu 3, 3s, 5, 5s, 7, 7s, 12, 12s, 18, 18s, Ai 3, 5, 7, 12, 18, Pro 5, 12, 16
A63	ISO 9409-1-63-4-M6	63	80	M6 (x4)	6	YASKAWA: HC10, HC10DT
08A	ISO 9409-1-80-6-M8	80	100	M8 (x6)	8	YASKAWA: HC20DT UR: UR20, UR30







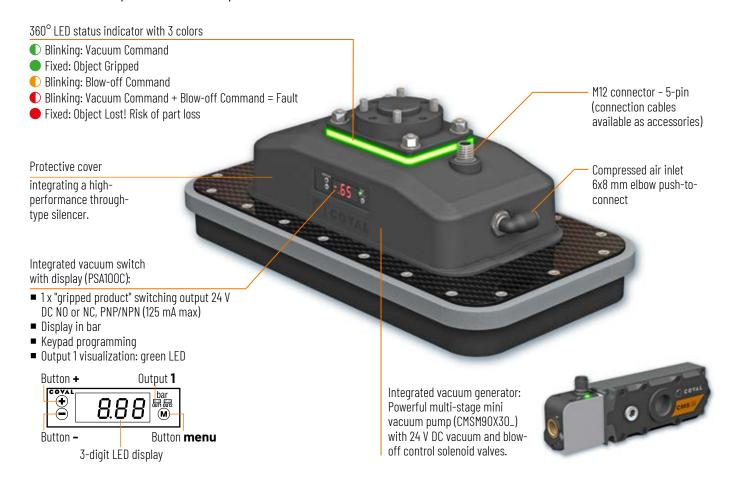


CVGC___M2_ Version with Vacuum Generator



The **CVGC** carbon vacuum gripper **M2** version with integrated vacuum generator, is a plug-and-play solution specifically designed to perfectly adapt to all models of collaborative robots. Ultra-compact, these grippers integrate all the necessary functions under a protective cover for optimal use.

With their innovative design and ease of installation, the **CVGC** carbon vacuum gripper **M2** version offers unmatched performance and reliability for your robotic applications.



Electrical Connections

One M12 5-pin male connector



- 1 +24 V DC permanent
- 2 24 V DC suction command (1)
- 3 0 V GND
- 4 "Gripped product" switching output 24 V DC PNP/NPN NO or NC
- 5 24 V DC blow-off command

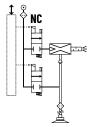
- ⁽¹⁾ 24 V DC suction command, depending on version:
- **S**: 24 V DC vacuum control
- V: 24 V DC vacuum off command

Vacuum Control: 2 Solutions

The CVGC carbon vacuum grippers, CVGC_M2 versions, integrating a controlled multi-stage vacuum pump, offer 2 choices for vacuum control.

Model CVGC_M2S_: vacuum pump with NC vacuum control and NC blow-off control. In the event of power failure, vacuum is no longer generated. In the event of compressed air failure, the vacuum is no longer maintained.

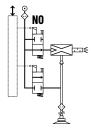
NC blow-off and vacuum control: solenoid valves.



Model CVGC_M2V_: vacuum pump with NO vacuum control and NC blow-off control. In the event of power failure, vacuum is still generated: object is held in place → fail-safe.

In the event of compressed air failure, the vacuum is no longer maintained.

- NO vacuum control solenoid valve.
- NC blow-off control solenoid valve.







CVGC___GO_ Version Without Vacuum Generator




The **CVGC** carbon vacuum grippers may also be used with an independent vacuum generator. Depending on the application, an external generator may be necessary (a blower, an electric vacuum pump, or a multi-stage CMS HD series generator.).

The **CVGC** carbon vacuum gripper **GO** version are equipped with a **VRU** series vacuum rotary union, ensuring vacuum supply to the

gripper via an external source. The VRU's robust and lightweight design provides a direct connection between the robot and the gripper, while also allowing an external vacuum supply to the gripper.

Its continuous rotation system avoids coiling of the hose and eliminates force constraints when used with collaborative robots.



Vacuum switch option (VA)

The vacuum grippers without a vacuum generator (CVGC_**GO**_ version) can be equipped with an electronic vacuum switch with display, ref. PSD100CPNP.

Main Characteristics

- Power supply voltage: 12 to 24 V DC ±10%.
- Current consumption: ≤ 40 mA (without load).
- 1 PNP digital output 24 V DC, NO or NC (125 mA max.).
- 1 analog output (1-5V).
- 3-color digital LCD display, easy readability.
- 6 pressure units available (kPa, bar, psi, inHq, mmHq, kgf/cm²).
- M8 Connector 4-pin (cable length 150 mm)

Panel Description

- 1 2-color main display
- Pressure unit display section
- Ock indicator
- **4** Setting mode (sub-display section)
- **6** Output 1 indicator
- Button ▲
- Setting button
- Button ▼



Accessory: Vacuum rotary connection, Ref: VRS34MF

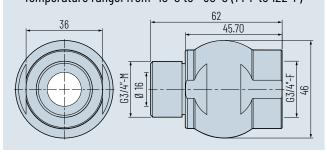
The **VRS** Series Vacuum Rotary Connection, with its robust and lightweight design, provides an in line rotary connection for vacuum supplies. Its continuous rotation system avoids coiling of the hose and eliminates force constraints when used with collaborative robots.

Flow Rate: 52.97 SCFM
Through bore Ø: 16 mm
Maximum speed: 40 tr/min
Connection: 63/4"-M/F

- Weight: 135g

- Materials: Aluminum - NBR Nitrile - Steel

- Temperature range: from -10°C to +50°C (14°F to 122°F)







Configuring a Vacuum Gripper



A50

CVGC with integrated vacuum generator: CVGC_____M2_

	, , , , , ,								
₩ CVGC	320x160	D	VSA25JI	XHXM2	S	VA		A50	
DIMENSIONS L x W				GENERATOR CONTROL			O 9409-1 ROBOT FING INTERFACE	6	THE CO.
240 x 120 mm	240x120			NC/NC	S	ISC) 9409-1-50-4-M6	A50	-9982
320 x 160 mm	320x160			NO/NC	V	ISO	9409-1-63-4-M6	A63	
350 x 250 mm	350x250					ISO	9409-1-80-6-M8	A80	
		ü	SUC	TION CUP GRI	PPIN	IG INTER	RFACES		
P/	CUP Attern Layout			INTERFACES					
	"medium" type interface 1.5 bellows suction cups ∅ 25 mm in natural rubber with flow control nozzles.								
Straight D VSA33JK					"maxi" type interface 1.5 bellows suction cups Ø 33 mm in natural rubber with flow control nozzles.				
		Ü	FOA	M GRIPPING IN	ITEF	RFACES			
PA	HOLE Attern Layout			INTERFACES					
	Foam "mini" type interface Holes Ø12 mm, EPDM (thickness 20 mm).								
	Foam "maxi" ty Oblong holes 27	-		thickness 20 mm)).				

CVGC without integrated vacuum generator: CVGC_____**GO**_

CVGC 240×120 D VSA25.II X H X GO R VA

0100	LTUXILU		TUALUUI	VIIVOOI	VA.		AJU			
DIMENSIONS L x W				VACUUM LEVEL Display		ISO 9409-1 ROBOT MOUNTING INTERFACE				
240 x 120 mm	240x120			Without	VO	ISO 9409-1-50-4-M6	A50			
320 x 160 mm	320x160		,	Vacuum switch with	WA	ISO 9409-1-63-4-M6	A63			
350 x 250 mm	350x250			electronic display		ISO 9409-1-80-6-M8	A80			
		П	SUC	TION CUP GRIPP	ING II	NTERFACES				
PA	CUP TTERN LAYOUT	Ţ		INTERFACES						
	Straight D VSA25JI					"medium" type interface 1.5 bellows suction cups Ø 25 mm in natural rubber with flow control nozzles.				
Straight N VCA33.IK "maxi" type					axi" type interface bellows suction cups Ø 33 mm in natural rubber with flow control nozzles.					
		Ü	FOA	M GRIPPING INT	ERFAC	CES				
PA	HOLE TTERN LAYOUT			INTERFACES						
	Q	F2S	Foam "mini" type interface Holes Ø12 mm, EPDM (thickness 20 mm).							
	D	F2L	Foam "maxi" type interface Oblong holes 27x12 mm, EPDM (thickness 20 mm).							

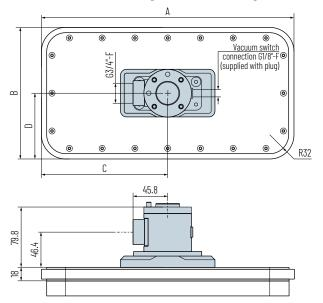




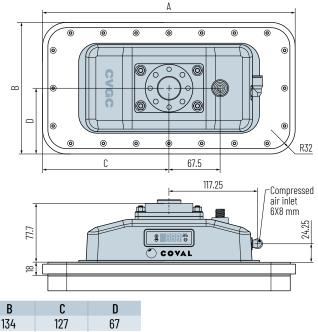
Dimensions



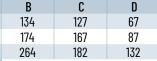
CVGC__GO without integrated vacuum generator



CVGC__M2 with integrated vacuum generator

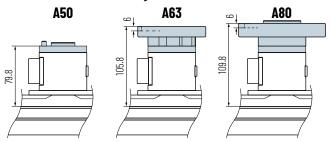


CVGC350X250_



Note: all dimensions are in mm.

ISO 9409-1 Robot Mounting Interface



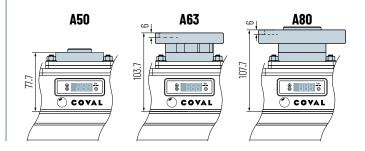
CVGC240X120_

CVGC320X160_

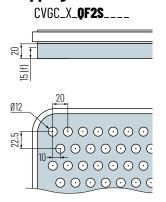
254

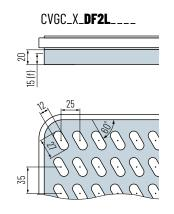
334

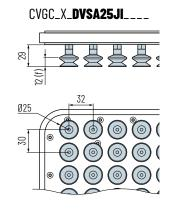
364

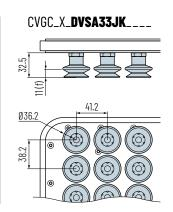


Gripping Interfaces









Number of holes/suction cups per interface type.

	F2S "mini" type interface	F2L "maxi" type interface	VSA25 "medium" type interface	VSA33 "maxi" type interface
CVGC240X120_	42	27	21	15
CVGC320X160_	87	48	45	28
CVGC350X250_	160	78	77	54





Accessories: Connection Cables

CCM12F5PM8F8PL015C1

- M12 5-pin female elbow
- M8 8-pin female elbow
- Cable length 150 mm (PUR)





Universal Robots: CB3 UR3, UR5, UR10 + e-Series UR3e, UR5e, UR10e, UR16e, UR20, IIR30(!)

Fanuc: CRX-5iA, CRX-10iA, CRX-10iA/L, CRX-20iA/L, CRX-25iA Yaskawa: HC10DT, HC10DTP, HC10DTP IP67, HC10SDTP, HC20DT, HC20DTP, HC30PL Kassow Robots: GEN1 & 2 KR0810, KR1018, KR1205, KR1410, KR1805

(!) UR's M8 connector will change in 09/2024 for new cobots and requires a UR tool cable adapter to ensure compatibility between the cobot I/O and the gripper.



- 1 NC
- 2 NC
- 3 NC
- 4 "Gripped product" switching output 24 V DC PNP/NPN NO or NC
- 5 +24 V DC permanent
- 6 24 V DC PNP/NPN blow-off command
- 7 24 V DC PNP/NPN suction command
- 8 O V GND NC: not connected.

CCM12F5PM8M8PL015C2

- M12 5-pin female elbow
- M8 8-pin male elbow
- Cable length 150 mm (PUR)





Omron/Techman: TM5, TM12, TM14, TM16, TM20



- 1 +24 V DC permanent
- 2 "Gripped product" switching output 24 V DC PNP/NPN NO or NC
- 3 NC
- 4 NC
- 5 24 V DC PNP/NPN suction command
- 6 24 V DC PNP/NPN blow-off command
- 7 NC
- 8 0 V GND

NC: not connected.



CCM12F5PM8M8PL015C3

- M12 5-pin female elbow
- M8 8-pin male elbow
- Cable length 150 mm (PUR)





Doosan Robotics: A0509*, A0509S*, A0912*, A0912S*, M0609, M0617, M1013, M1509, H2017, H2515

* Robots manufactured since 1/21/2021



- 1 "Gripped product" switching output 24 V DC PNP/NPN NO or NC
- 2 24 V DC PNP/NPN suction command
- 3 24 V DC PNP/NPN blow-off command
- 4 NC
- 5 +24 V DC permanent
- 6 NC
- 7 NC
- 8 0 V GND

NC: not connected.

CCM125PL2 / CCM125PL5

- M12 5-pin female elbow
- 5-wire output
- Length 2 m (CCM125PL2) (PUR)
- Length 5 m (CCM125PL5) (PUR)





Fanuc: CR-4, CR-7, CR-7 A/L, CR-14 A/L Yaskawa: HC10

- + any application requiring cables to be routed outside the robot arm.
- + any robot whose housing connection does not match with connection cables.



- 1 Brown: +24 V DC permanent
- 2 White: 24 V DC PNP/NPN suction command
- 3 Blue: 0 V GND
- 4 Black: "Gripped product" switching output 24 V DC PNP/NPN NO or NC
- 5 Grey: 24 V DC PNP/NPN blow-off command

CCM12F5PM8M8PL015C6

- M12 5-pin female elbow
- M8 8-pin male elbow
- Cable length 150 mm (PUR)





JAKA: Zu 3, 3s, 5, 5s, 7, 7s, 12, 12s, 18, 18s Ai 3, 5, 7, 12, 18 Pro 5, 12, 16



- 1 +24 V DC permanent
- 2 "Gripped product" switching output 24 V DC PNP/NPN NO or NC
- 3 NC
- 4 24 V DC PNP/NPN suction command
- 5 24 V DC PNP/NPN blow-off command
- 6 NC
- 7 NC
- 8 0 V GND

NC: not connected.

CCM12F5PM8M8PL015C7

- M12 5-pin female elbow
- M8 8-pin male elbow
- Cable length 150 mm (PUR)





Universal Robots: e-Series UR3e, UR5e, UR10e, UR16e, UR20, UR30

(!) UR's M8 connector will change in 09/2024 for new cobots; this cable ensures compatibility between the cobot I/O and the gripper.



- 1 NC
- 2 NC
- 3 24 V DC PNP/NPN suction command
- 4 24 V DC PNP/NPN blow-off command
- 5 +24 V DC permanent
- 6 "Gripped product" switching output 24 V DC PNP/NPN NO or NC
- 7 NC
- 8 0 V GND

NC: not connected.





Characteristics

General Characteristics

- Operating temperature: from 0°C to 50°C (32°F to 122°F)
- Materials:
- Gripper: carbon, brass, stainless steel, high-density EPDM foam
- Foam gripping interface: EPDM
- Suction cup gripping interface: NR, aluminum, steel

Characteristics of grippers with integrated vacuum generator, CVGC_M2_

- Supply: non-lubricated air, filtered to 5 microns, according to standard ISO 8573-1:2010 [3:4:4]
- Operating pressure: from 2 to 7 bar
- Optimal dynamic pressure: 5.5 bar
- Pressure Connection: 6X8 mm elbow quick connector G1/4", with 200 µm filter screen
- Multi-stage Mini Vacuum Pump CMSM90X30_: Equipped with a removable 200 µm vacuum filter screen
- Max Vacuum: 80%
- Air Suction Flow Rate: 19.42 SCFM
- Air Consumption: 9.89 SCFM
- Noise Level: 72 dB (at 50% vacuum, at optimal pressure)
- Protection Rating: IP40
- Max Operating Frequency: 2 Hz
- M12-5 pin connector

Materials:

- Cover: Brass, stainless steel, felt, aluminum, PMMA, PETP, PA
- Vacuum generator CMS-M for CVGC_M2_:
- Base Body: PA GF, brass, NBR, PU
- Valve Body: PA 6 glass fiber reinforced
- Vacuum Connection Flange: PETP
- Internal Pump Parts: Brass, aluminum
- Internal Valve Block Parts: Brass, aluminum, steel, NBR, PU, FKM
- Screws: Zinc-plated steel
- Seals and Membrane: NBR, PU

Integrated Electronics:

- Power Supply: 24 V DC (regulated ± 10%)
- Inputs and Outputs: Protected against polarity reversal and overcurrent
- Vacuum Control: 24 V DC PNP/NPN
- Blow-off Control: 24 V DC PNP/NPN
- Idle consumption / without command: 35 mA
- Consumption during part gripping (no load): 150 mA
- Maximum peak consumption: 500 mA
- Input/Output Switching Type: Configurable as PNP or NPN

Integrated Vacuum Switch:

- Compatible Fluids: All non-corrosive, filtered, non-lubricated gases
- Power Supply: 24 V DC ± 10%
- Current Consumption: <60 mA
- 1 x Switching Output "gripped product": 24 V DC NO or NC, PNP/NPN (125 mA max)
- Output 1 Visualization: Green LED
- Keypad Programming
- Display in bar
- EMC Industrial Standard: Class B
- Display Resolution: 1%



- Setting Resolution: 1%
- Setting Range: 0.10 ~ -1.00 bar
- Measuring Range: 0.00 ~ -1.00 bar
- Allowable Overpressure: 3 bar

Indicator: 360° LED status visualization:

- Blinking green LED: Vacuum Command
- Fixed green LED: Object Gripped (threshold factory set at -0.65 bar)
- Blinking orange LED: Blow-off Command
- Blinking red LED: Vacuum Command + Blow-off Command = Fault
- Fixed red LED: Object Lost! Risk of part loss

Plugins available for download on our website:

https://doc.coval.com/CVGC

Characteristics of grippers without vacuum generator, CVGC_**GO**_

- VRU34_ Rotary Union:
- Flow Rate: 52.97 SCFM
- Endless Rotation
- Vacuum Connection: G3/4"-F
- Vacuum switch connection: G1/8"-F (supplied with plug)
- Materials: Steel, aluminum, POM, brass, nitrile NBR

Option VA - electronic vacuum switch with 3-color display (PSD100CPNP): CVGC______VA_

- Pressure rating range: 0 ~ -101.3 kPa
- Pressure setting range: 10 ~ -101.3 kPa
- Max. pressure: 300 kPa
- Fluid: Air, non-corrosive/non-flammable gas
- Hysteresis: adjustable
- Response time: ≤ 2.5ms, with anti-vibration function
- 7 segment LCD display: 2 color (red/green) main display, orange subdisplay (refresh rate: 5 times/1 sec)
- Choice of pressure unit display: kPa, MPa, kgf/cm², bar, psi, inHg, mmHg
- Power supply voltage: 12 to 24 V DC ±10%
- Current consumption: ≤ 40 mA (without load)
- Repeatability (switch ouptut): ≤ ±0.2% F.S. ±1 digit
- Electrical connection: M8 4-pin (cable length 150 mm)
- Protection: IP40
- Ambient temperature range (operation): from 0°C to 50°C (32°F to 122°F)
- Material (enclosure): PA 6.6 20%GF





Custom Versions



CUSTOM VERSIONS



Your work may sometimes confront you with usage situations for which standard versions are not perfectly adapted.

COVAL can provide you with custom solutions based on your specifications.



This range offers a wide choice of shapes, diameters, and materials, effectively meeting all your needs.



Examples of customized CVGC carbon vacuum grippers.

CVGC260X200Z01VSA33JKXHXSP___

CVGC vacuum gripper GO version:


- Dimensions: 260x200 mm
- Carbon gripper shape: Adapted
- Suction Cups: VSA33NR with nozzle inserts
- Rotary Union: Offset VRU



CVGC600X400Z02VSA53JNXHXSP___

CVGC vacuum gripper GO version:

- Dimensions: 600x400 mm
- Suction Cups: VSA53 NR with nozzle inserts
- Multi-zone: 2 gripping zones and 2 independent "Vacuum" supply flanges
- 2 Electronic Vacuum Switches with Display: (VA option)



CVGC305X260Z01VSA43JNXHXSP__

CVGC vacuum gripper with integrated generator:

- Integration of a Controlled Multi-stage Vacuum Pump: CMS HD series
- Suction Cups: VSA43 NR with nozzle inserts
- Vacuum Switch with Display



CVGC800X120Z01F2LXHXSP___

CVGC vacuum gripper M2 version:

- Dimensions: 800x120 mm
- Foam Interface: "Maxi" type







vacuum components



A TECHNOLOGICAL PARTNER ON A GLOBAL SCALE

Located in the South of France, COVAL SAS designs, produces, and markets high-performance vacuum components and systems for industrial applications in all sectors worldwide.

An ISO 9001: V2015 certified company, COVAL innovates globally in vacuum handling. Our optimized components integrate intelligent and reliable functionalities, adapt to your industrial context, and safely improve your productivity.

With a strong spirit of innovation and technological advancements, the COVAL team is now recognized as an expert in developing reliable, economical, and productive custom solutions.

COVAL's references are found in major industrial sectors such as packaging, food processing, automotive, plastics, aerospace, and robotics, where vacuum handling is crucial for efficiency and productivity.

COVAL markets its products and services worldwide through its subsidiaries and authorized distributor network. Always attentive to its customers, COVAL supports the implementation of its solutions with a continuous and attentive relationship.

Visit the following section on our website: contacts > commercial network to view the latest up-to-date list.





COVAL S.A.S. Head Office



COVAL INC.



COVAL IBERICA



COVAL GERMANY



COVAL ITALIA



COVAL CHINA

Distributed by:



Certified quality management system

COVAL VACUUM TECHNOLOGY INC.

901 Jones Franklin Road Suite 100 Raleigh, NC 27606 Phone: (919) 233-4855

Phone: (919) 233-4855 Fax: (919) 233-4854

www.coval-inc.com